



2020 DOORLITE COLLECTION

www.goldenwindows.com



Homes come in every shape, size and design. So, whether your home is old or new, big or small, Contemporary or Colonial, finding a glass style that compliments what you have is important.

Our designers understand this. They have created designs that are simple to intricate, clear to obscure. This is where solid metals, textured and beveled glass come together to create true works of art. Everyone is different and so are our designs.

Let Trimlite help you create a front entrance that will be the focal point of your home and a true reflection of your taste and style. So now, it's your time to choose.




TABLE OF CONTENTS

Privacy Guide		4-5	Lexington	Patina	34-35
Specifications		6-7	Royston	Patina	36
Design Guide		8-11	Auburn	Patina	37
Perimeter	Sandblast	12-13	Everton	Patina and Zinc	38-39
Narrows	Patina	14	Pinehurst	Forged Iron	40
Granville	Patina	15	Verona	Forged Iron	41
Sullivan	Sandblast	16	Riverton	V-Groove	42
Waterton	Patina	17	Star	Brass and Zinc	43
Modena	Patina and Zinc	18-19	Solution Series	3	44-47
Hollister	Patina	20-21	Retro Series		48-51
Canterbury	Patina	22-23	Internal Blinds	Raise, Lower and Tilt	52-53
Adelaide	Patina	24-25	Venting		54-55
Artisan	Patina	26-27	Clear One Lite	25	56
Beauty Shots		28-29	Internal Grids		57
Harlow	Patina	30-31	Mix and Match	1	58
Niagara	Brass, Patina and Zinc	32	Frame Profiles		59
Madison	Castlite Glass	33	Size Specificat	ions	60

PRIVACY GUIDE

Trimlite offers an extensive line of designs to choose from and the degree of openness or obscurity varies considerably. To help your decision making process we have photographed each design under controlled circumstances so that you can see the difference. With each picture, we have included a number which represents the 'Privacy Level' for that particular design. This number will be referenced on the individual product page as well. Note: this 'guide' is subjective. It should only be used when comparing Trimlite designs.

B: BRASS FI: FORGED IRON P: PATINA Z:ZINC





COMPLETELY CLEAR

Objects can be clearly seen through the glass from the opposite side.

DIFFUSED/DISTORTED

Objects are distorted, but can still be detected from the opposite side.

COMPLETELY OPAQUE

Only light will travel through from the opposite side.



PRIVACY

Narrows P14 | P



Niagara P32 | B.P.Z. 7



Perimeter P12



Pinehurst P40 | FI



Riverton P42



Royston P36 | P



Star P43 | B.Z



Sullivan P16



Verona P41 | FI



Waterton P17 | P



Please Note: Due to ongoing product development Trimlite reserves the right to make changes in design, materials and specifications without notice. Please contact your dealer for more information.

Doorlites featured in either smooth (white), woodgrain (stained), or fir (stained) fiberglass doors. Some exceptions apply. Door slabs supplied by Plastpro, inc., a leading manufacturer of fiberglass door products. Contact your dealer for a complete list of Plastpro products available in your area.



SPECIFICATIONS

CONSTRUCTION

- Handcrafted, our decorative glass panels stay true to their stained glass roots.
- Our selection of premium art glass and bevels, which makes our designs come to life, are hand cut and fitted. Careful consideration is given to choosing textures, complementing elements are crucial to a design's given appeal.
- Using solid metals, where all of the joints are soldered by hand, ensures the panels will be strong enough to withstand daily use.
- Once assembled, the panel undergoes a thorough cleaning and inspection process. This attention to detail is our assurance of quality to you.

GLASS VARIATION

Decorative pattern glass is handmade. Through this process, slight imperfections or discolourations are inherent characteristics of all handcrafted glass. Bubbles or seeds, slight surface flaws and subtle variations in textures vary depending on the pattern. Some glass patterns, like Swirl and Drawn, are more likely to have these inclusions. They are not considered defects.



Swirl Glass Detail



Drawn Glass Detail

CAMING OPTIONS

Hand soldered metals in 3 finishes. See individual product pages for availability.



Brass CamingSubtle gloss finish that defines luxury and style.



Patina CamingBlack satin finish offers
a rustic or antique look to
your home.



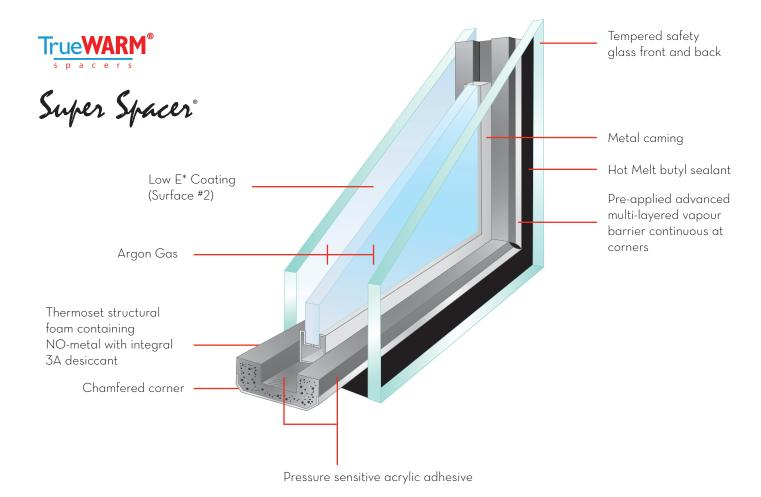
Zinc CamingBrushed chrome appearance brings a contemporary look to your entrance.

INSULATING SYSTEM

All Trimlite Decorative Doorlites are made with Super Spacer® Cushion Edge™, a flexible, U-shaped, silicone foam tape product used to wrap around and cushion our center decorative panel. Featuring a vapor barrier backing, the product used in combination with Hot Melt butyl, provides a superior Warm-Edge seal.

PERFORMANCE FEATURES

- Warm-Edge Benefits: Superior silicone foam insulation, low thermal conductivity
- Silicone Foam Features: Excellent UV resistance and extreme temperature performance
- Dual-Seal Performance: Chamfered corners for increased sealant depth
- Tempered Safety Glass for your piece of mind
- Low E* with Argon Gas for your comfort



All Trimlite Doorlites are certified by the National Accreditation and Management Institute, Inc. (NAMI).

All Trimlite products are energy tested. Consult your dealer for specific energy ratings.

Warranties: Our products are covered by separate limited warranties. Please contact your dealer for more information.

SuperSpacer®, TrueWarm® and Cushion Edge™ are all registered trademarks of QUANNEX BUILDING PRODUCTS.

*Our doorlites are available with Low E and Argon. However, some exceptions may apply. Contact your dealer for more details.

DESIGN IDEAS | MODERN FARMHOUSE



A balanced blend of modern and rustic, the Modern Farmhouse style continues to be a rising trend. We paired some of our favorite door and glass options that intelligently mix modern and traditional.



DESIGN IDEAS | CONTEMPORARY




Contemporary homes reflect the architecture and design of today. They represent smart design and curb appeal. We selected several doors that we believe represent the ethos of now and can be loved forever.



DRS00 with 2203 6-Lite Solution Series Sandblast



DRG29 with 2248 Sullivan



DRS00 with SB0764 2-Lite Solution Series Rooftop



DRG40 with 2264 Perimeter

DESIGN IDEAS | CRAFTSMAN



Craftsman homes emphasize hand-worked touches and beautiful detailing. Popularized at the turn of the 20th Century, it remains a popular design aesthetic. We have recommended several door and glass options that give you the beautiful detailing a craftsman home requires.



DRS2B with 2236 Artisan



DRG29 with 2248 Royston



DRS00 with 2264 Narrows




DRG40 with 2208 Waterton



DSF3P with 2215 Harlow

DESIGN IDEAS | TRADITIONAL



Traditional homes are comforting and classic. Their interiors are calm, orderly and predictable. Everything matches and is consistent. We suggest these doors for completing the look in a traditional home style and décor.



DRS20 with 1842OV Star



DRG29 with 2248 Riverton



DRS40 with 2236 Niagara



DRG49 with 2248 Madison



DRS00 with 2264 Canterbury

Perimeter




12 TRIMLITE | DOORLITES



^{*} Shown in the Plastpro Craftsman 6 Panel fiberglass. Only available in $2/10 \& 3/0 \times 6/8$. Not available in steel. Optional matching Dentil Shelf available.

 $^{^{**}}$ Shown in the Plastpro Shaker 3 Panel fiberglass door. Available in 2/8, 2/10 & 3/0 x 6/8

Narrows





0848 / 2248 / 0848



0836 / 2236 / 0836



- * Shown in the Plastpro Shaker 3 panel fiberglass door. Available in 2/8, 2/10 & 3/0 x 6/8.
- ** Shown in the Plastpro Craftsman 6 Panel fiberglass. Only available in 2/10 & 3/0 x 6/8. Not available in steel. Shown with optional matching dentil shelf.


Granville




0848 / 2248 / 0848




O836 / 2236 / O836



O764 / 2264 / O764 with Transom







PRIVACY

Patina

1/2" Caming 3/16" Caming Clear Bevels

Granite Mistlite

Privacy Guide. See pages 4 and 5.

 $^{^{*}}$ Shown in the Plastpro Shaker 3 panel fiberglass door. Available in 2/8, 2/10 & 3/0 x 6/8.


Sullivan







Sullivan	0836*	2236*	0848	2248	0764*	2064	2264	
Sandblast								
NOTE: Transom and custom sidelites are available. Contact your local dealer for more information. *Available with Solution Series frame.								






Waterton



0848 / 2248 / 0848



0836 / 2236 / 0836





0764 / 2208 / 0764

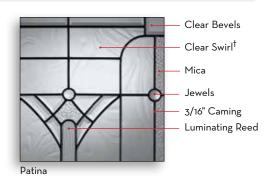
Waterton	0836*	2236*	0848	2248	0764*	2264	2208*
Patina							

NOTE: Transom and custom sidelites are available. Contact your local dealer for more information. *Available with Solution Series frame.



• Privacy Guide. See pages 4 and 5.

[†]Swirl glass often contains small bubbles/surface imperfections. They are not considered defects. See page 6 for more information.




Modena





2236 / 2236 Zinc



O764 / 2215 Patina (x3)




2264 / O764 Patina



O848 / 2248 / O848 with Transom Zinc



O764 / 2215** / O764 Patina



 $[\]ensuremath{^{**}}$ Shown in the Plastro Shaker 3 panel fiberglass door. Available in 2/8, 2/10 & 3/0 x 6/8.




Mainlites and Sidelites are reversible. Simply rotate the insert to create the look that works for you.



• Privacy Guide. See pages 4 and 5.

Hollister

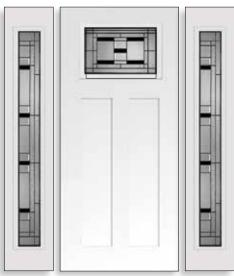








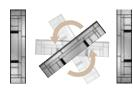
2215**



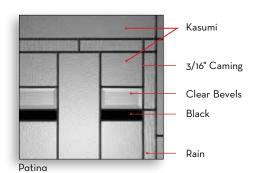
0764 / 2215* / 0764



O836 / 2236 / O836



Sidelites are reversible. Simply rotate the insert to create the look that works for you.



PRIVACY


Privacy Guide. See pages 4 and 5.



O848 / 2248 / O848 with Transom

- * Shown in the Plastpro Shaker 3 panel fiberglass door. Available in 2/8, 2/10 & 3/0 x 6/8.
- ** Shown in Plastpro Fir Shaker 3 panel fiberglass door. Available in 2/8, 2/10 & 3/0 x 6/8.

Canterbury









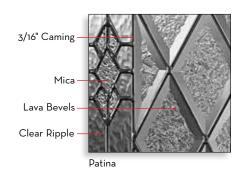
O836 / 2236 / O836

2210C

0848 / 2248 / 0848









Adelaide















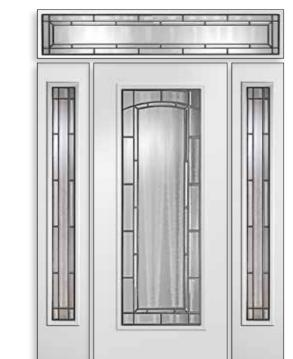


2210C





Privacy Guide. See pages 4 and 5.




O764 / 2264 / O764 with Transom

- $\ensuremath{^*}$ Shown in the Plastpro Craftsman 6 panel fiberglass door. Only available in $2/10 \& 3/0 \times 6/8$. Not available in steel. Optional matching Dentil Shelf available.
- ** Shown in Plastpro Fir Shaker 3 panel fiberglass door. Available in 2/8, 2/10 & 3/0 x 6/8.

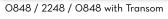
Artisan







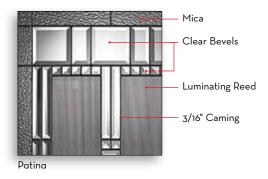




- * Shown in the Plastpro Craftsman 6 panel fiberglass door. Only available in 2/10 & 3/0 x 6/8. Not available in steel. Optional matching Dentil Shelf available.
- $\ensuremath{^{**}}$ Shown in the Plastpro $\,$ Shaker 3 panel fiberglass door. Available in 2/8, 2/10 & 3/0 x 6/8.



O880 / 2280 / O880 (8ft entry)









▲ Glass: 2203 Diffused White Laminate (White Lami) Door: DRSOO Sidelites: Direct Set Diffused White Laminate (White Lami)











5** O764 / 2515* / O764



O764 / 2264 / O764 with Transom

- * Shown in the Plastpro Craftsman 6 panel fiberglass door. Only available in 2/10 & 3/0 x 6/8. Not available in steel. Optional matching Dentil Shelf available.
- ** Shown in the Plastpro Shaker 3 panel fiberglass door. Available in 2/8, 2/10 & 3/0 \times 6/8.



Granite
3/8" Caming
Clear Bevels

Narrow Reed
3/16" Caming

Sandblast



Patina



Niagara







O718 Zinc

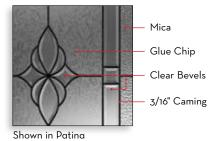
O764 / 1842OV / O764 with Transom Zinc







O836 / 2236 Brass



	0718	0836*	2236*	0848	2248	0764*	1842OV	2210SB
Brass								
Patina	-	-	•	-	-	-	•	•
Zinc								

NOTE: Transom and custom sidelites are available. Contact your local dealer for more information. *Available with Solution Series frame.



Madison




O836 / 2236 / O836



0848 / 2248 / 0848




0764 / 2264 / 0764



Madison												
Castlite												
NOTE: Transom and custom sidelites are not available for this design. *Available with Solution Series frame.												





Lexington



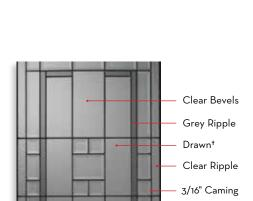














Patina



O764 / 2515* / O764 with Transom

- * Shown in the Plastpro Craftsman 6 panel fiberglass door. Only available in $2/10 \& 3/0 \times 6/8$. Not available in steel. Optional matching Dentil Shelf available.
- $\ensuremath{^{**}}$ Shown in Plastpro Fir Shaker 3 panel fiberglass door. Available in 2/8, 2/10 & 3/0 x 6/8.
- [†] Drawn glass often contains surface imperfections. They are not considered defects. See page 6 for more information.

Royston









O836 / 2236

2215**



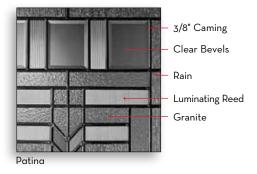
O848 / 2248 / O848



Privacy Guide. See pages 4 and 5.

Patina	Royston	0836*	2236*	0848	2248	0764*	2264	2208*	2215*	2515
	Patina		-	-	-	-	-		-	-

NOTE: Transom and custom sidelites are available. Contact your local dealer for more information. *Available with Solution Series frame.



 $^{^{\}ast}$ Shown in the Plastpro Craftsman 6 panel fiberglass door. Only available in 2/10 & 3/0 x 6/8. Not available in steel. Optional matching Dentil Shelf available.

^{**} Shown in the Plastpro Shaker 3 panel fiberglass door. Available in 2/8, 2/10 & 3/0 x 6/8.

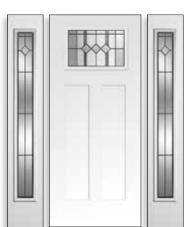
Auburn



2515*







0764 / 2215** / 0764



O836 / 2236 / O836



0764 / 2264 / 0764



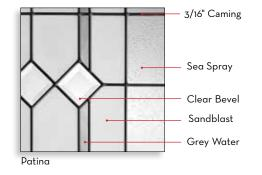
O848 / 2248 / O848 with Transom



Privacy Guide. See pages 4 and 5.

Auburn	0836*	2236*	0848	2248	0764*	2264	2215*	2515	2210C
Patina	-	-	-	-	-	-		-	

NOTE: Transom and custom sidelites are available. Contact your local dealer for more information. *Available with Solution Series frame.



 $^{^{\}ast}$ Shown in the Plastpro Craftsman 6 panel fiberglass door. Only available in 2/10 & 3/0 x 6/8. Not available in steel. Optional matching Dentil Shelf available.

^{**} Shown in the Plastpro Shaker 3 panel fiberglass door. Available in 2/8, 2/10 & 3/0 x 6/8.

Everton

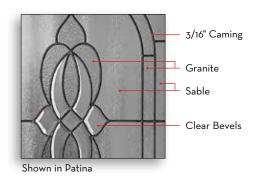




O764 / O842RD* / O764 Patina



O836 / 2236 / O836 Patina





0848 / 2248 / 0848 Zinc



 $\mbox{O764}\,\slash\,2264\,\slash\,0764$ with Transom Zinc



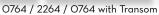
Privacy Guide. See pages 4 and 5.

 $^{{}^*\}mathsf{Shown}$ in a steel door. Not available in fiberglass.

Pinehurst









0848 / 2248 / 0848


Castlite


Pinehurst	0848	2248	0764	2064	2264
Forged Iron	-	-	•	-	-
NOTE: Transom an	d custo	m cidalit	06 240 21	ماطحاند	

Contact your local dealer for more information.



Privacy Guide. See pages 4 and 5.








Mainlites and Sidelites are reversible. Simply rotate the insert to create the look that works for you.

3/8" Round Bar Sandblast



Forged Iron



• Privacy Guide. See pages 4 and 5.

O848 / 2248

PRIVACY



2264 / 0764



2248 / 2248 with Transom

Verona	0848	2248	0764	2264
Forged Iron	•	•	•	•

NOTE: Transom and custom sidelites are available. Contact your local dealer for more information.

Riverton



2236 / 0836

Riverton	0836*	2236*	0848	2248	0764*	2064	2264	2215*	2515
V-Groove									

2064 or 2264

2248 / 0848

NOTE: Transom and custom sidelites are not available for this design. *Available with Solution Series frame.

2215**

 $^{^{*}}$ Shown in the Plastpro Craftsman 6 panel fiberglass door. Only available in 2/10 & 3/0 x 6/8. Not available in steel. Optional matching Dentil Shelf available.

^{**} Shown in the Plastpro Shaker 3 panel fiberglass door. Available in 2/8, 2/10 & 3/0 x 6/8.



Solution Series



Solution Series - Product Features



PATENTED FRAME DESIGN



PRODUCT FEATURES

- Available in white or tan
- Shaker style low profile
- · No screws, plugs, or holes
- Textured vertical grain pattern
- Patented frame system
- Connects modern, craftsman, or mid-century architectural styles
- · Available in 10 sizes -- 0764, 0806, 0808, 0836, 2203, 2208, 2210, 2217, 2215, and 2236. 2215 size also available with 3-Lite and 6-Lite SDL Bars.

FRAME DETAIL Side Profile



Front Profile



Solution Series - Glass Options

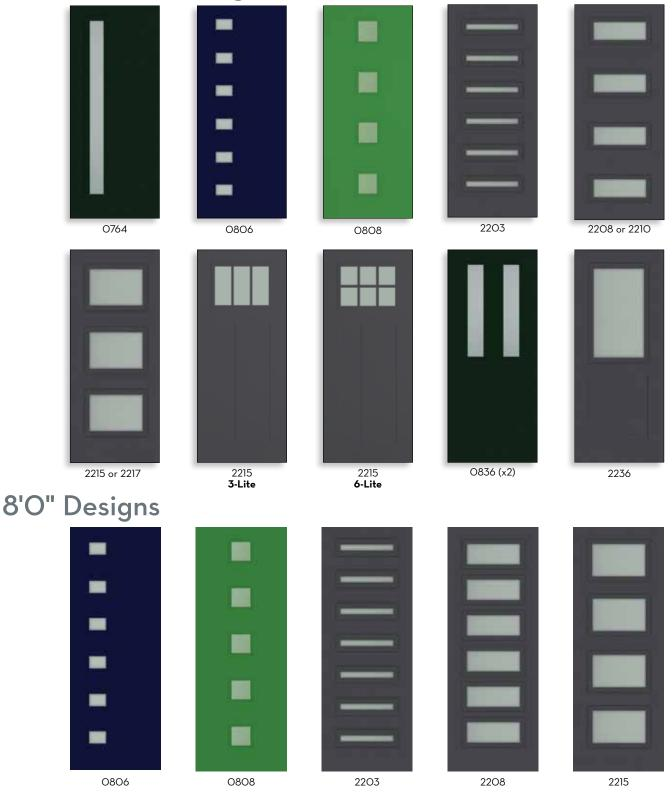


Glass can be specified with Low-E to improve energy efficiency. Some exceptions may apply. Contact your dealer for more information.

Solution Series - Door Design Options

Select from one of our designs, or create your own.

6'8" and 7'0" Designs



Trimlite offers additional designs in 6'8", 7'0", and 8'0" designs. Contact your dealer for more information.

Retro Series



Retro Series - Product Features



Retro Series - Glass Options
















Diffused White Laminate 10 Featuring Laminated Safety Glass



Sable 8



Screen Dot 7

Retro Series - Glass Size Options



Doors above shown with Rooftop glass, see page 48 for other glass options. * Shown in the Plastpro Craftsman 6 panel fiberglass door. Only available in 2/10 & 3/0 x 6/8. Not available in steel. ** Shown in the Plastpro Shaker 3 panel fiberglass door. Available in 2/8, 2/10 & 3/0 x 6/8.

Internal Blinds Between Glass



MAINLITES













SIDELITES














BENEFITS

- Blinds between glass require no dusting
- No exposed cords
- One control system provides raise/lower AND tilt options in one easy operator design
- Available in Low E & Clear Glass*

^{*}Contact your local dealer for complete list of sizes and glass options available in your area.

Venting Doorlites - "EZ" LIFT



Note: "EZ" Vent only available in sizes shown.

2264

Our EZ Lift vent incorporates a spring assist, making it very easy to operate. No more bending down. Simply unlock, and adjust.

- All precision injection molded parts
- Spring assist for easy operation
- Maintenance free
- Cam lock for your piece of mind
- Removable screen
- Full half vent for maximum air flow



Locking Latch



Window Handle for Easy Operation

2248

HALF VENT







2236 Internal Grid* 12L



- All precision injection molded parts
- Ergonomic handle design combines functionality with a modern look
- Reinforced latch system allows for travel free operation
- Removable screen

*Note: Contact your dealer for a complete list of grid and glass options available in your area.



VENTING EXTENSIONS

Now you take our standard half vent and make it into a full view insert by adding our unique Venting Extension.




2064 or 2264 Clear



- Extensions interlocks with our 2036 or 2236 creating a full view doorlite
- Venting in middle of door allows for easier operation
- No more damaged screens from pets


Standard Doorlite - One Lites

CLEAR ONE LITE



Want privacy in your doorlite... Consider these obscure glass options

NOTE: Obscure options are special order. Please contact your dealer for more information.



Standard Doorlite - Internal Grids

TRADITIONAL



2236 9L



0836 3L



2236 9L



0848 4L



2248 12L



0764 5L



2064 15L



2264 15L







2515* 3L



2515* 6L



221OSB 4L



** Shown in the Plastpro Shaker 3 panel fiberglass door. Available in 2/8, 2/10 & 3/0 x 6/8.

PRAIRIE



2236 9L



0836 6L





2236 9L



0848 6L



2248 9L



0764 6L



2064 9L



2264 9L

STANDARD GRIDS

Indicate bar preference when ordering.



5/8" x 1/4" Flat Bar White



5/8" x 5/16" Contour Bar White (Georgian Bar)

SPECIAL ORDER GRIDS

Additional grid options available in various colours, sizes and patterns, contact your dealer for more information



764 / 2064 or 2264 / 764 White Internal Grid

Need more performance in your doorlite... Consider Cardinal LoE²-272 Glass

Available in the clear and white internal grid options, the insulating value of Cardinal's LoE²-272 patented coating is nearly double that of an ordinary insulated glass unit. In winter, LoE2-272 reflects heat back into the room. In summer, it rejects the sun's heat and damaging UV rays. The coating is virtually invisible to the eye yet blocks 84% of the sun's harmful ultraviolet rays. In fact, LoE2-272 is the clearest, highest performing glass you can buy.

Some items are special order. For a complete list of sizes, glass and grid options available in your area, contact your dealer for more information.





Design your entrance using the following suggestions as your guide. Contact your dealer for more information.

	<u> </u>	, 3	t your dealer for more informatio
DOOR	SIDELITE OPTIONS	DOOR	SIDELITE OPTIONS
O718	O836 O764	2080 or 2280	O880
O836x2	0836 0764	2208	O836 O764
2036 or 2236	O836 O764	2215 or 2217	0764
O848x2	O848 O764	2515	O764
2248	O848 O764	O842RD	O764
O764x2	O764	1842OV	O764
2064 or 2264	O764	2210C	0836 0764
0880x2	O880	221OSB	O836 O764

Indicates an 8-foot High Entrance

RD: Round Top **OV**: Oval **SB**: Sunburst Top **C**: Camber Top

FRAME OPTIONS

Our complete series of "Elite" frames, whether injection moulded or extruded PVC, all have a matching woodgrain with a low profile.

Our Colonial "Plus" PVC frame profile is raised with a smooth (white) or woodgrain (tan) surface. It also comes with the continuous screw strip cover feature.

Our Mid-Century Modern (MCM) frame profile features a clean, contemporary look. It also comes with the continuous screw strip cover feature.

For a more detailed breakdown of our different frame options, please refer to the following:



ELITE WHITE FRAME - This is our Standard Maintenance Free White Frame (Does not require painting). Specifications as follows:

Construction - Injected Moulded Low Profile

Surface - Woodgrain

Material - White Polypropylene or White PVC

Glazing Material - White foam adhesive on both channels

(frame to glass & frame to door) or rubber gasket (PVC)

Plugs - Used to cover screw holes

NOTE: Oval (2057 OV & 1842 OV) and 2214 frame are raised.



ELITE TAN FRAME - This is our Standard Frame for Painting or Staining. Specifications as follows:

Construction - Injected Moulded Low Profile

Surface - Woodgrain

Material - TAN PC/ABS or Tan PVC

Glazing Material - Foam tape on both channels (black two sided tape frame to

glass & white one sided tape frame to door) or rubber gasket (PVC)

Plugs - Used to cover screw holes

NOTE: Oval (2057 OV & 1842 OV) and 2214 frame are raised.



COLONIAL "PLUS" PVC FRAME - This is our Raised Profile PVC Frame Specifications as follows:

Construction - Extruded Raised Profile w/ mechanical joints (glued)


Surface - Smooth (White) or Woodgrain (Tan)

Material - White PVC (does not require painting) or Tan PVC (for staining or painting) Glazing Material - Co-Extruded colour matched rubber gasket on both channels

(frame to glass & frame to door)

Strips - Continuous strips to cover screw holes

NOTE: Not available in round tops and ovals.



MCM PVC FRAME - This is our Flat Profile PVC Frame Specifications as follows:

Construction - Extruded Flat Profile w/ mechanical joints (glued)

Surface - Smooth (White)

Material - White PVC (does not require painting)

Glazing Material - Co-Extruded colour matched rubber gasket on both channels

(frame to glass & frame to door)

Strips - Continuous strips to cover screw holes

NOTE: Not available in round tops and ovals.



SOLUTION SERIES FRAME - This is our Flat Profile ABS Frame

Specifications as follows:

Construction - Injected Moulded Flat Low Profile

Surface - Woodgrain

Material - White ABS (for painting) or Tan ABC (for staining)

Glazing Material- Foam tape on both channels (black two sided tape frame to

glass & white one sided tape frame to door)

Screwless Frame - No screws, no screw plugs, no screw strips

Sizes - 0764, 0806, 0808, 0836, 2203, 2208, 2210, 2217,

2236, 2215 (1-Lite, 3-Lite, & 6-Lite) Only.

Size Specifications

Please refer to the following guide to confirm what sizes are available in our different product choices. Contact your dealer for product availability in your area.

	NAME	SIZES																														
		PAGE	0718	0836	2236	0848	2248	0764	2064	2264	2203	9080	8080	2215 (3-lite)	2215 (6-lite)	O880 (8ft)	2280 (8ft)	2208	2210	2217	2215	2515	0842RD	18420V	2210SB	2210C	Transom	Brass	Patina	Zinc	Forged Iron	Privacy
	Adelaide	24		-	-	-	-	-		-											-	-				-						8
	Artisan	26		-	-		-	-	-	-						-	-				-											7
	Auburn	37		-	-		-	-		-											-	-				-						7
	Canterbury	22		-	-		-	-		-														-		-						8
	Everton	38		-	-	-	-	-		-													-	-			-			-		7
	Granville	15		-	-	-	-	-		-											-											7
	Harlow	30		-	-		-	-		-											-	-										8
	Hollister	20		-	-		-	-		-											-											7
ES	Lexington	34		-	-		-	-										-			-											5
DECO SERIES	Madison	33		-	-		-	-																								8
Ö	Modena	18		-	-		-	-													-											7
PEC	Narrows	14		-	-		-	-													-											8
	Niagara	32	-	-	-	-	-	-																-	-		-	-	-	-		7
	Perimeter	12		-	-	-	-	-	-	-	-							-		-	-	-					-					8
	Pinehurst	40				-	-	-	-	-																					-	9
	Riverton	42		-	-		-	-	-	-											-	-										8
	Royston	36		-	-	-	-	-		-								-			-	-					-		-			8
	Star	43		-	-	-	-	-																			-	-		-		4
	Sullivan	16		-	-	-	-	-	-	-																	-					8
	Verona	41				-	-	-		-																	-				-	9
	Waterton	17		-	-	-	-	-		-								-									-		-			5
S	Chords	46,50		-	-	-	-	-	=	=	-	-	=	-	-			-	=	-	=						=					8
SOLUTION / RETRO SERIES	Diffused White Laminate	46,50		•	•	•	-	•	-	-	•	•	-	-	-			•	•	•	-						•					10
8	Mistlite	46,50		-	-	-	-	-	-	-	-	-	-	-	-			-	-	-	-						-					8
RET	Narrow Reed	46,50		-	-	-	-	-	-	-	-	-	-	-	-			-	-	-	-						-					8
Z	Rooftop	46,50		-	-	-		-	-	-	-	-	-	-	-			-	-	-	-						-					8
9	Sandblast	46,50		-	-	-	•	-	-	-	-	-	-	-	-			-	-	-	-						-					9
) L	Sable	46,50		-	-	-	•	-	-	-	-	-	-	-	-				-		-						-					8
SC	Screen Dot	46,50		-	-	-	•	-	-	=	-	-	=	-	-			-	=	=	-						=					7

^{*}West Coast: Not shown in brochure but available for viewing on our website. Contact your dealer for availability. Note: Due to ongoing product development we reserve the right to make changes in design, materials and specifications without notice.

Transoms: Are available as special order for Deco Series. Exceptions Noted. Please contact your dealer for more information.









Kitchener Showroom / Head Office / Manufacturing Facility 888 Guelph Street, Kitchener ON, N2H 5Z6

TF 1-800-265-2290

T 519-579-3810

F 519-579-8900

Kanata Showroom 1112 March Road, Kanata ON, K2W 1B9

T 613-592-9111

F 613-592-0888

London Showroom

309 Exeter Road, London ON, N6L 1C1

T 519-652-1677

F 519-652-9110